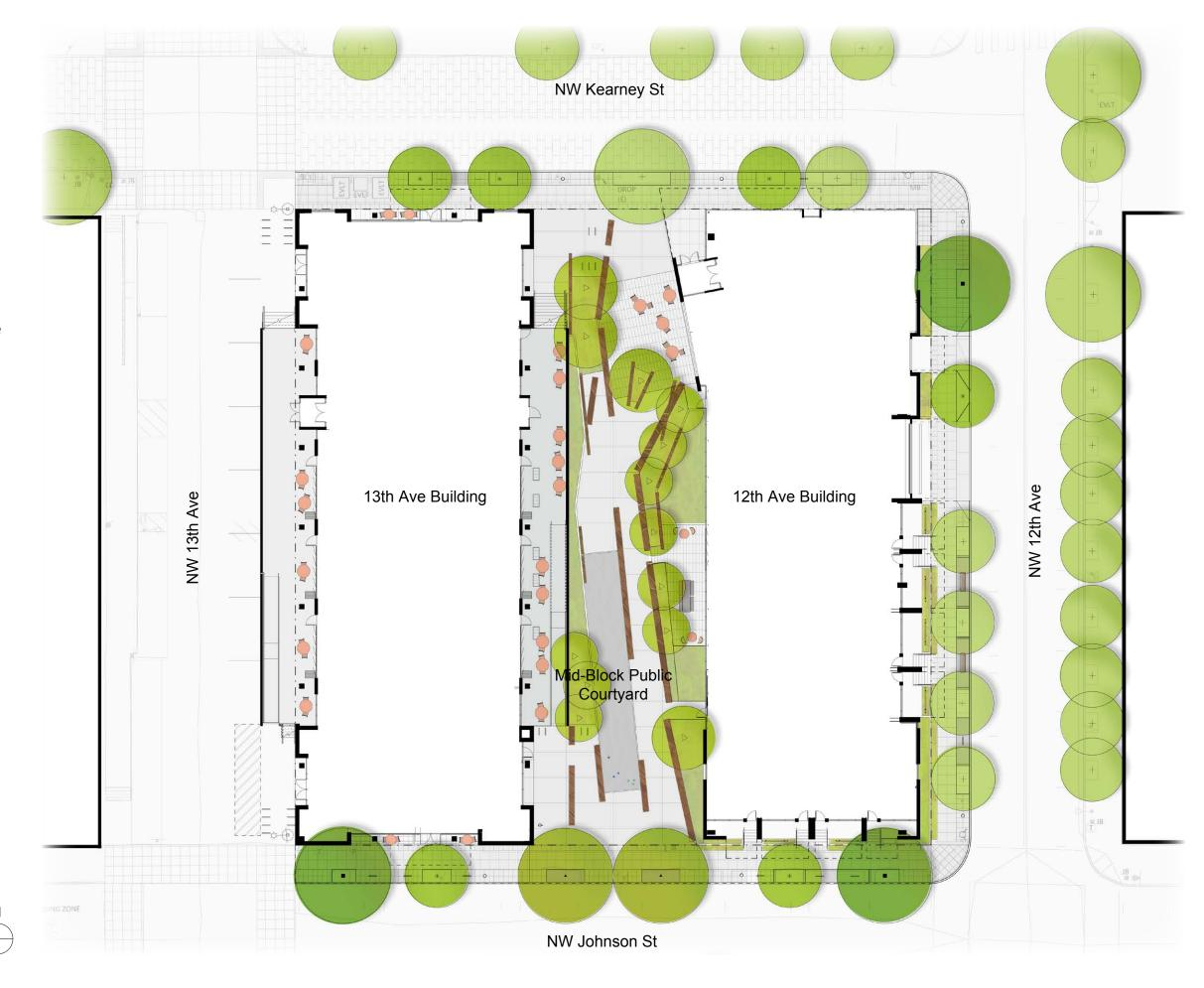





Heartline's design takes inspiration from Portland's timber industry and relates to both the historic and contemporary characteristics of the neighborhood. At street level, a log jam mediates between the buildings while also giving the courtyard its own unique personality.



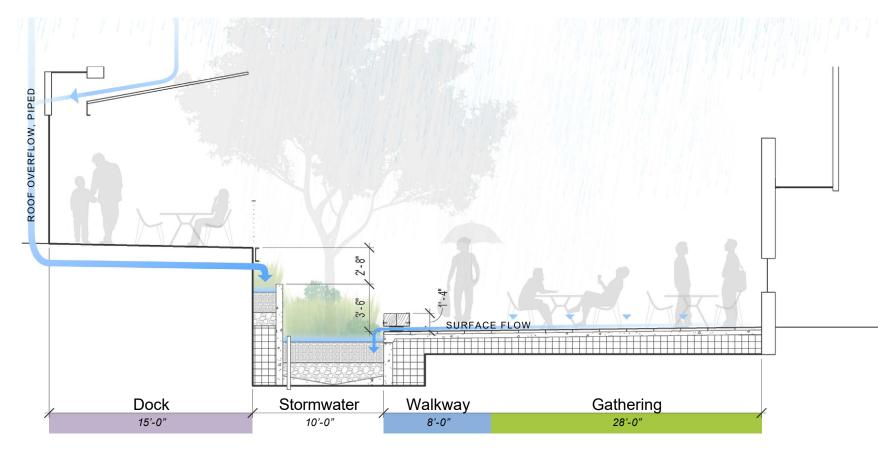
The logs move in a northsouth direction, defining the main walkway and program spaces of the courtyard.



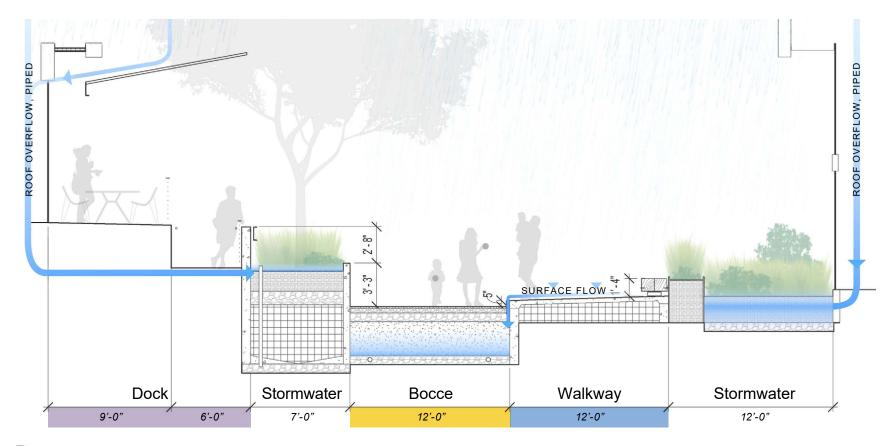




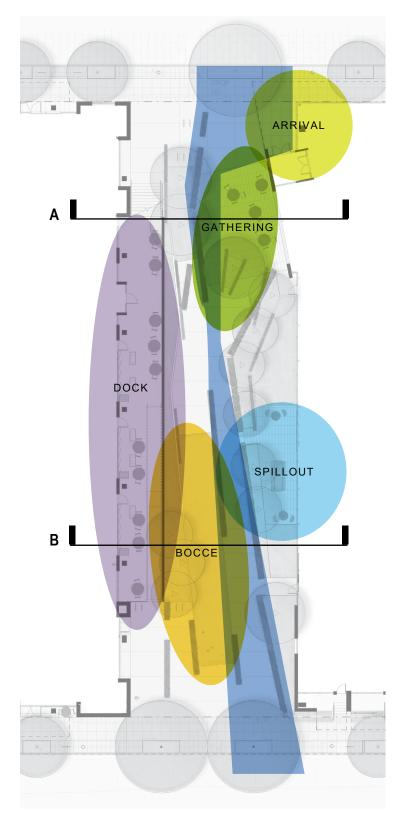
Referencing the history of the site, the logs were salvaged structural columns from a 100-year-old warehouse that occupied the site prior to its redevelopment.



A Section through Seating Area looking North



B Section through Bocce Court looking North



The run-off from the building roofs is directed to stormwater planters on either side of the courtyard. Where possible, the planters are recessed to create variations in planting heights while still providing clear sightlines.

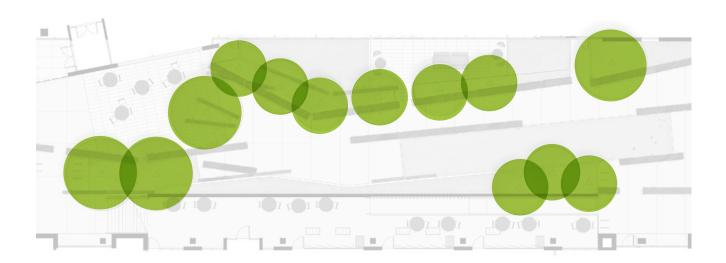


Courtyard

Planting Design Concept



Accretion




Canopy



Groundplane










Snowberry Symphoricarpos albus



Trillium Trillium ovatum

Stormwater Planters







Autumn Fern Dryopteris erythrosora



Dewey Sedge Carex deweyana



Soft Rush Juncus effusus var. pacificus

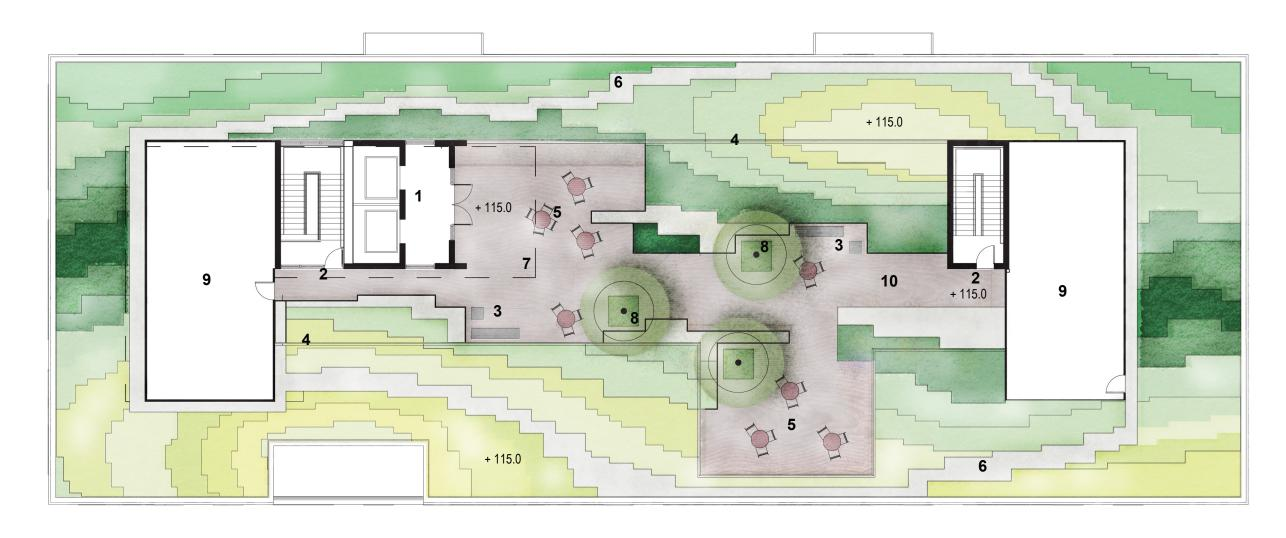
A mix of native and adapted plants were selected for the courtyard, with the taller species of plants aggregating at the pinch points between the logs like material collecting in the intersections of a log jam.





13th Ave Building Roof Terrace

Plan



- 1 Elevator Lobby
 Flush with level of terrace wood pavers
- 2 Stair Access
- 3 Concrete Benches

Landscape Forms, Socrates Bench, 95" L and 24" L

Stainless Steel Cable Rail

Setback from paving in particular areas to blend between paving and planting.

- **5** Seating Area with movable tables and chairs
- 6 Maintenance Path

Access route of crushed rock or cinder; min. 1'-0" wide, incorporated into roof pattern

- 7 Trellis Overhang
- **8** Tree Planter, 1 of 3


Greenform, Delta Square 39" W x 39"L x 24" D, planted with small-medium specimen trees to create areas of shade and divide spaces within terrace.

- 9 Mechanical Space
- 10 Modular lpe Pavers

Recognizing that the 13th Avenue roof would be visible from the neighboring 12th Avenue building and other high-rise development, the design leverages an opportunity to be playful with the green roof design.







The roof design expands on the project concept further, organizing drifts of plant material to create a pattern similar to that of wood grain.



The overall impact of the vegetated rooftops, while helping to meet Portland's stormwater code and adding diversity to the dense, urban neighborhood, also create stunning visual experiences from above and within.



The integration of architecture, interiors and landscape with the industrial and contemporary fabric of the neighborhood creates a project that feels like it grew into place over time—the heartwood and seedling emerge to create a greener city experience.